## Latest R number range for the South West

# 0.7 - 1.1

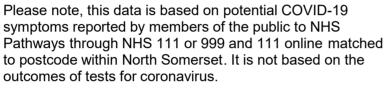
Stable from previous week. Last updated on 23rd April 2021. Produced by: Government Office for Science and the Scientific Advisory Group for Emergencies (SAGE)

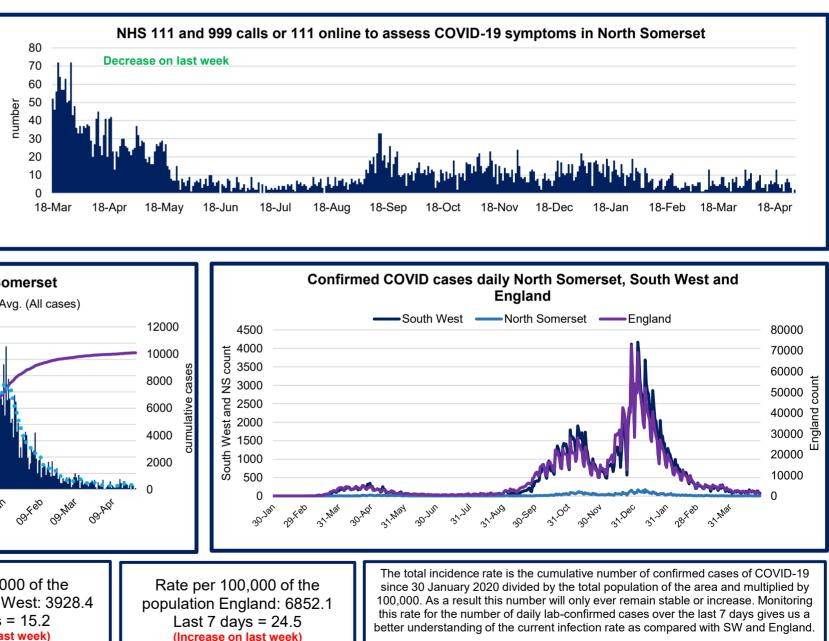
Region	R
England	0.8 - 1.0
East of England	0.8 - 1.1
London	0.8 - 1.1
Midlands	0.7 - 0.9
NE and Yorks	0.7 - 1.0
North West	0.7 - 0.9
South East	0.7 - 0.9
South West	0.7 - 1.1

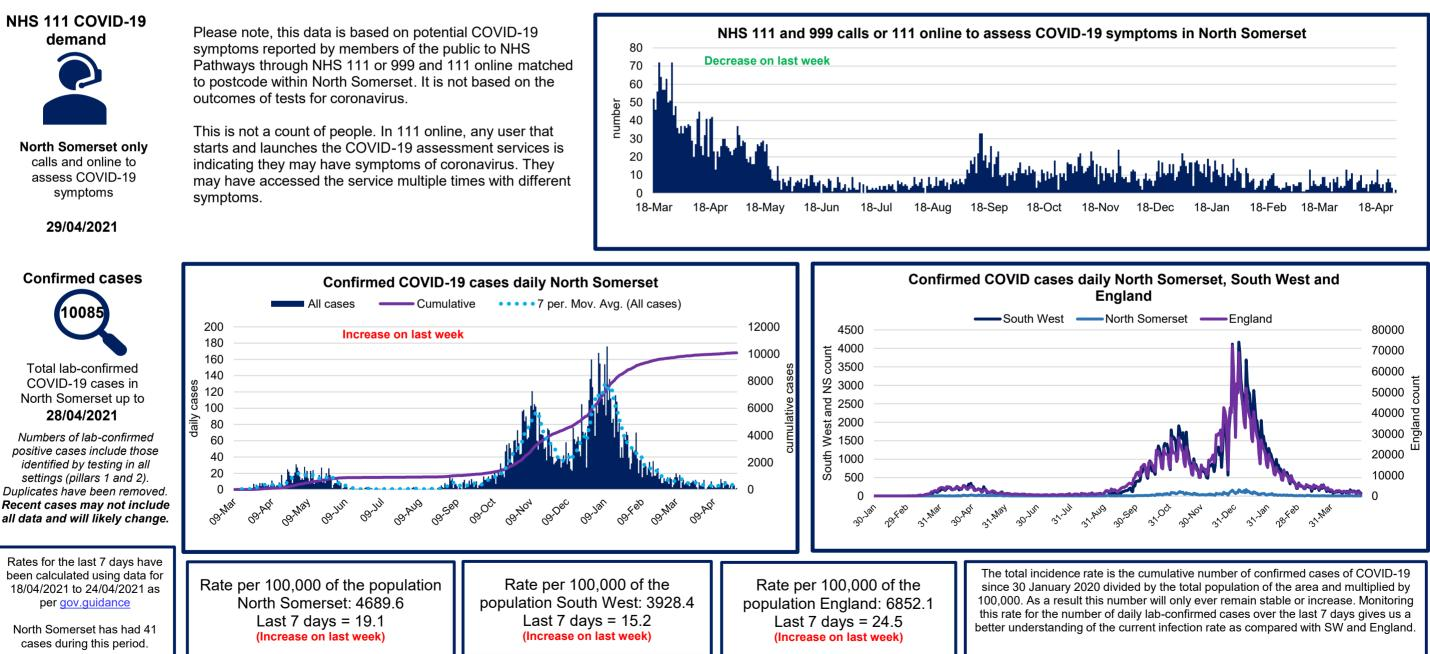
### **NHS 111 COVID-19**



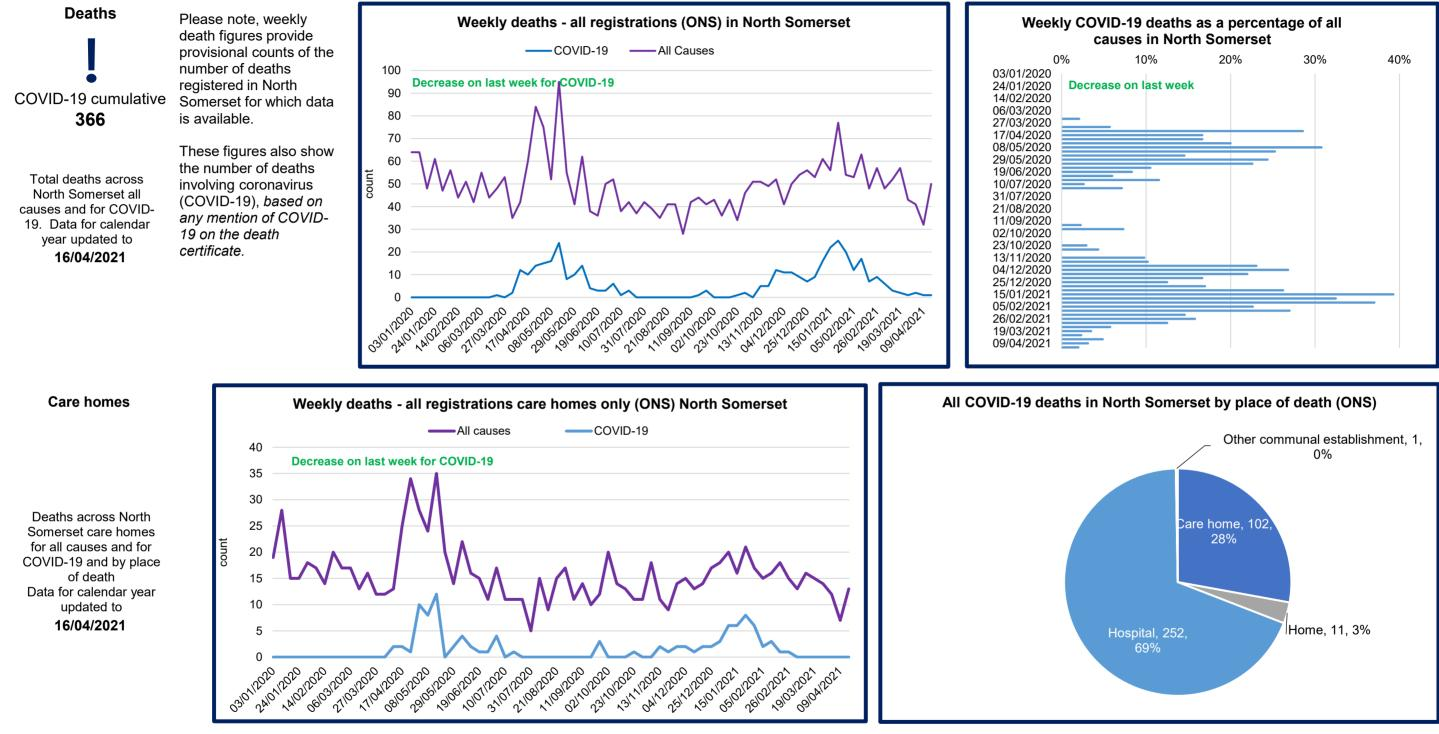
North Somerset only calls and online to assess COVID-19 symptoms











# North Somerset Public Health COVID-19 Dashboard

Data sources How often is it published? Where can I find the data? Data type R values Published Friday of the previous week Link to www.gov.uk source data These are the latest R and growth rate estimates by NHS England regions. The values are shown as a range, the most likely true values are somewhere towards the middle of this range. NHS 111 COVID triage Link to NHS Digital source data Published weekdays only, with data to day before. This data shows the latest information relating to the triage of coronavirus symptoms triaged through NHS Pathways by callers to NHS 111 and 999, and through NHS 111 online. It reports the triages and completed online assessments which have received a potential coronavirus (COVID-19) final disposition, from 18 March 2020. This is a count of number of assessments, not the number of people. Please, note as of 01/09/2020 this data is updated for North Somerset only. Published daily with data to day before. Link to Coronavirus source data Testing data Lab-confirmed case counts and rates for England and subnational areas are provided by Public Health England. COVID-19 cases are identified by taking specimens from people and sending these specimens to laboratories around the UK to be tested. If the test is positive, this is referred to as a lab-confirmed case. Rates per 100,000 based on ONS mid-year estimates. Link to ONS Source Data Weekly deaths (registrations) Published weekly on Tuesdays with data to Friday before last. Provisional counts of the number of deaths registered in England and Wales, including deaths involving the coronavirus (COVID-19), by local authority, health board and place of death in the latest weeks for which data are available. Please, note as of 04/12/2020 this data is updated for weekly death registrations rather than death occurrences to ensure consistency of data and reporting.