Tell us whether you accept cookies

We use <u>cookies to collect information</u> about how you use this site. We use this information to make the website work as well as possible.

Accept all cookies

Set cookie preferences

GOV.UK

Coronavirus (COVID-19) cases in the UK

Data dashboard About the data

Coronavirus (COVID-19) in the UK

Last updated on Saturday 2 May 2020 at 5:24pm

Total number of lab-confirmed UK cases

182,260

Includes tests carried out by commercial partners which are not included in the 4 National totals Daily number of lab-confirmed UK cases

4,806 Number of additional cases on Saturday 2 May 2020

Total number of COVID-19 associated UK deaths

Regions

28,131

<u>Nations</u>

Deaths of people who have had a positive test result confirmed by a Public Health or NHS laboratory

<u>Upper tier local authorities</u>

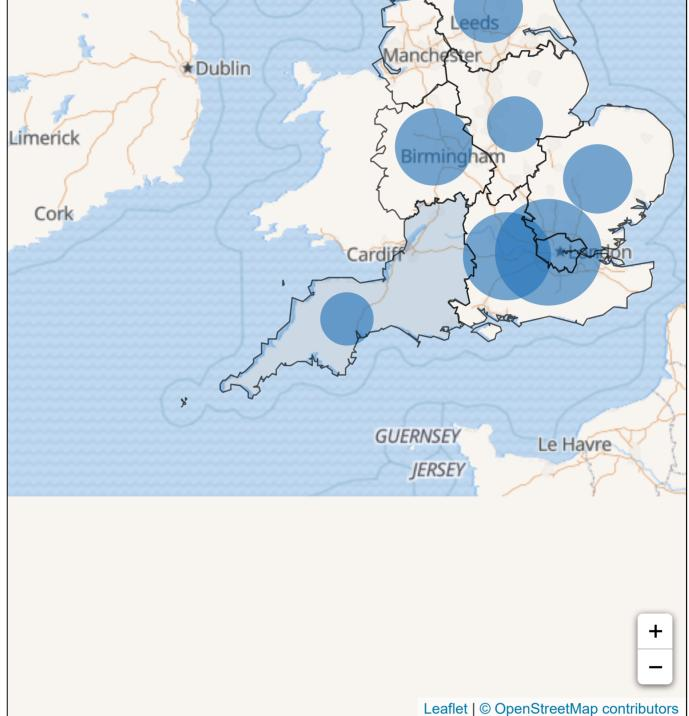
Daily number of COVID-19 associated UK deaths

621

Number of additional deaths on Saturday 2 May 2020

Belfast ISLE OF MAN

Region	Total cases
East Midlands	7,004
East of England	10,785
London	24,700
North East	7,941
North West	19,435
South East	17,324
South West	6,405
West Midlands	13,402
Yorkshire and The Humber	10,598



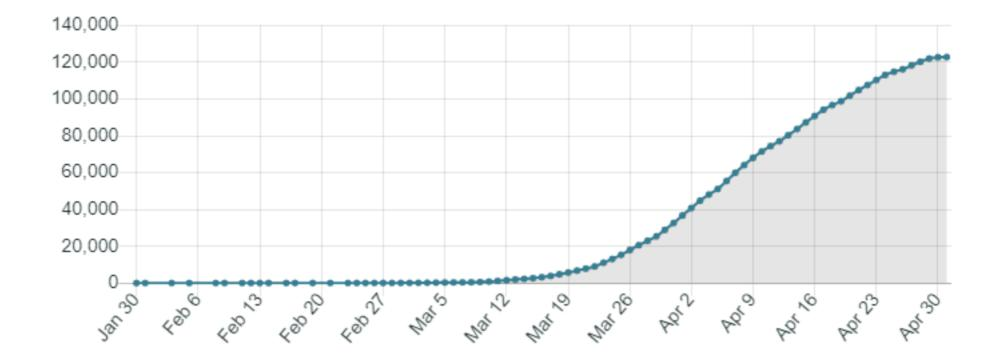
Download the latest **cases** data as <u>CSV</u> or <u>JSON</u>

Download the latest **deaths** data as <u>CSV</u> or <u>JSON</u>

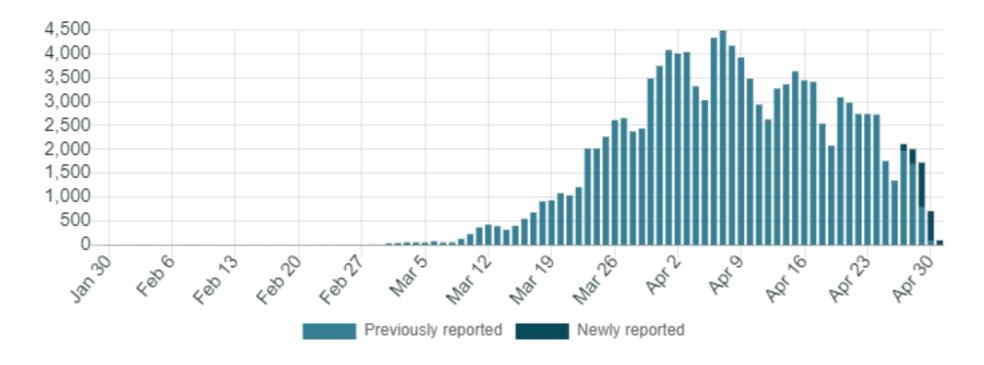
View data as:

• Chart O Table

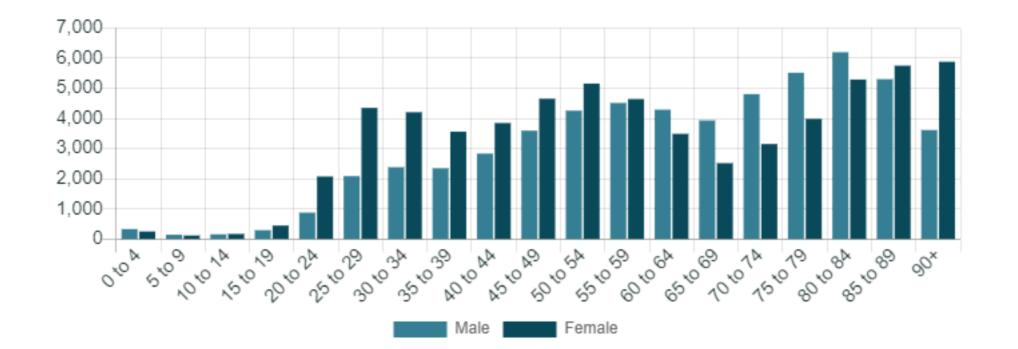
Total number of lab-confirmed cases in England by specimen date



Daily number of lab-confirmed cases in England by specimen date



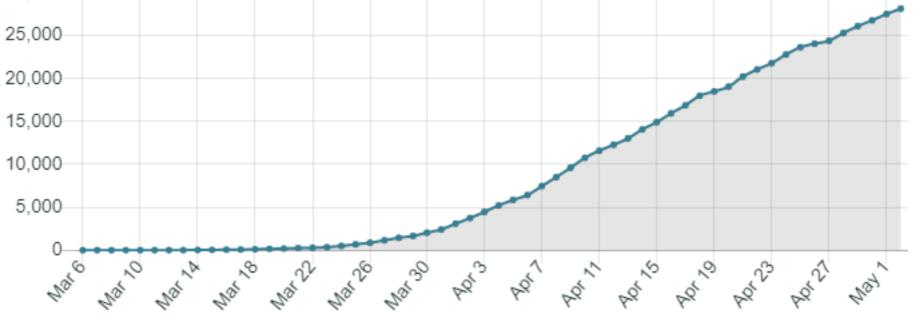
Total confirmed cases showing those previously reported and newly added cases separately. New cases are attributed to the day the specimen was taken.



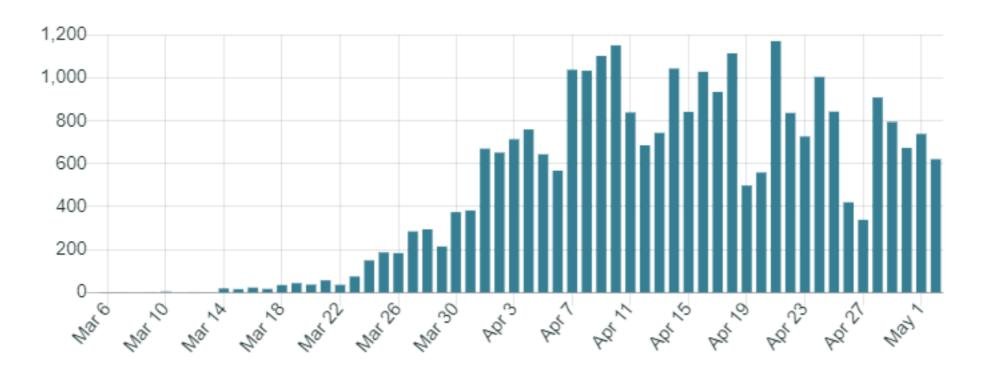
Total number of lab-confirmed cases in England by age and sex

Total number of COVID-19 associated UK deaths by date reported

30,000



Daily additional COVID-19 associated UK deaths by date reported



Deaths and lab-confirmed case counts for England and subnational areas are provided by Public Health England. All data for the rest of the UK are provided by the Department of Health and Social Care based on data from the devolved administrations. Maps include Ordnance Survey data © Crown copyright and database right 2020 and Office for National Statistics data © Crown copyright and database right 2020. Daily and total case counts are as of 2 May 2020, Daily and total deaths are as of 1 May 2020. See the About the data page (link at top of this page) for details. The England total excludes 392 lab-confirmed cases that are not yet in the automated reporting system. These are included in the total number of lab-confirmed UK cases.

Archive Accessibility Cookies

For feedback email <u>coronavirus-tracker@phe.gov.uk</u>

Developed by <u>PHE</u> and <u>NHSX</u>



OGL All content is available under the Open Government Licence v3.0, except where otherwise stated

© Crown copyright